KELLENBERGER K10

THE UNIVERSAL PLATFORM FOR CYLINDRICAL GRINDING





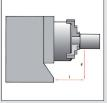
KELLENBERGER K10 THE UNIVERSAL PLATFORM FOR CYLINDRICAL GRINDING



UNIVERSAL WORKHEAD

- Applications Live and Dead centers spindle
- Rotating speed 1-1000 rpm
- undness

accuracy $\leq 0.4 \ \mu m$ (optional $\leq 0.2 \ \mu m$)Fine angle adjustment with correction range +/- 1.5'Positioned spindle stop for thread grinding



LOAD WITH CHUCKED WORK

• 100 Nm

.

- Perfection at a glanceHigh process reliability
- Wide range of parts
- •Easy setup
- No external influences on the machining process
- High productivity and flexibility
- •Fast startup
- •Short delivery period
- High availability and trustworthiness
- •Reduced maintenance costs
- Excellent price-performance ratio



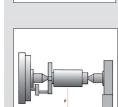
Basis

KELLENBERGER

- FEM-optimized cast bed for the highest quality and the longest durability
- Mechanical separation of machine and periphery for thermal stability and minimization of vibration influences

Table/Slide

- Linear guide on X-axis tested 1,000 times for low maintenance and high precision
- Low-wear slideway on Z-axis
- 50 Nm glass scales on Xand Z-axes
- High dynamic through speed up to 20 m/min in Z- and 10 m/min in X-axis



LOAD BETWEEN CENTERS

• 100 kg

TAILSTOCK 100

up to 100 kg

Morse taper 4 Retraction of sleeve

49 mm

Workpiece weight

Micro-adjustment
 ± 30 µm / Ø

Pneumatic lifting



CYLINDRICAL GRINDING MACHINE



Controller CNC Fanuc Oi Plus

- 19" LCD color monitor with touch-screen function
- BLUE Solution teach-programming with OBJECT Guide for guided and simple program creation on workpiece
- IPC operating system Windows 10 IoT
- Hand-held panel with axis and speed selector switches

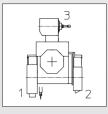
ERGONOMICS


- Visually and ergonomically advanced design
- Good overview of the grinding process
- Centrally arranged and easily accessible Interfaces for table superstructures
- Swiveling control panel for optimized operating comfort
- Intelligent accessibility for costeffective maintenance and service

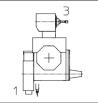
UR WHEELHEAD

- A grinding head for external cylindrical, internal cylindrical and face grinding
- Internal grinding with variable circumferential speed
- Automatic 1° indexing of a swivel device
- Thermal stability due to optimized spindle bearings and watercooled motor
- •Drive power of 7.5 kW
- Max. wheel diameter of ø 500 x 80 x 203mm










Swivel device


• Automatic indexing 1°



OPTIONAL CONFIGURATIONS



- 1 Mist-extraction unit
- 2 Automatic sliding doors
- 3 Coolant-based filter system
- 4 External grinding wheel
- 5 Tailstock
- 6 Active flagging device
- 7 Gap control and balancing sensors
- 8 Integrated lifting system
- Wide range of table superstructures
 Dressing devices
 Steady rest
 - In-process measurement
- 10 Workhead
- 11 Control panel



ACCESSORIES



Dressing device

- Static diamonds
- Rotating



Measurement control

• In-process gage system

Transport

• Efficient commissioning due to different lifting options



Steady Rest • Support for long workpieces




Integrated lifting system

• Ergonomic lifting system for table assemblies and grinding wheels



Various Dressing options

Fixed dressing unit on table superstructures in the standard accessories with fixed and rotating dressing devices.



Automatic sliding doors

- Relief for the operator
- Faster workpiece changover times

INTERNAL GRINDING Attachment

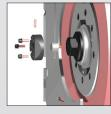
- Grease-lubricated HF internal grinding spindle 6'000 - 40'000 min-1 10'000 - 60'000 min-1
- Inexpensive and compact

gtouch

• Optimized process time







Semi-automatic balancing

- Faster setup
- Monitoring of the balance quality

Active Flagging Device

- Active measurement in external machining
- Calibration of a workpiece position in Z-position
- Mounted on the grinding head





FANUC CONTROL OI-F PLUS WITH KELLENBERGER HMI

The BLUE Solution user interface from Kellenberger has the central focus on simple and intuitive operation. All interactions are carried out by gestures on the 19" touch display. The latest generation of a reliable FANUC Oi-F Plus control runs in the background.

Blue Solution



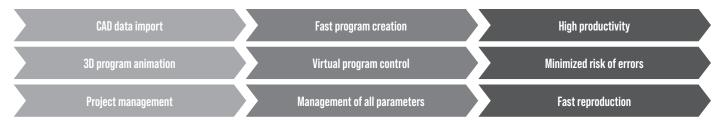
The user interface was developed explicitly for grinding by our specialists in cooperation with customers. BLUE Solution supports users regardless of their level of experience in all important steps from setup to production.

OBJECT GUIDE	Easiest programming		Fast grinding result
Intuitive operation	Knowledge of ISO is not necessary		Less training costs
Technology computer	Machine suggests machining parameters		Safer process
Regrinding cycle	Easy to correct		Minimization of waste

BLACK CAM SOLUTION

With the additional BLACK CAM Solution software, NC programs for grinding and dressing of profiles and threads can be generated, simulated and analyzed.

The CAD-CAM software supports the structured creation, processing and management of all documents belonging to a workpiece.



INDUSTRY 4.0

The Security Interface ensures communication according to the highest IT security standard between the machine and the production network.

The optional Remote Diagnostic module simplifies efficient diagnosis in case of service and thus reduces downtimes.

The machine is prepared for Industry 4.0. With the ComGateway, which has a standard OPC-UA server, extensive information on process and machine status can be exchanged.

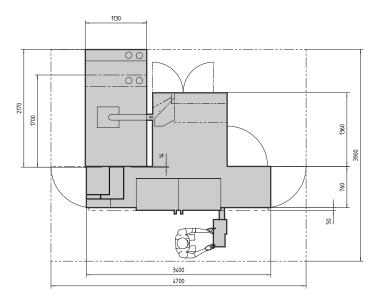
Remote diagnostic	\sum	Faster error diagnosis	\rangle	Best machine uptime	\rangle
-------------------	--------	------------------------	-----------	---------------------	-----------

TECHNICAL DATA

Characteristics			
Distance between centers	mm	1.000	
Center height	mm	200	
Weight of workpiece between centers	kg	up to 100	
Load on chucked work	Nm	up to 100	
Mains voltage required	V	380 / 400 / 460	
Power consumption depending on equipment	A	up to 40	
Space required (length x width)	m	3.5 × 2.2	
Total weight	kg	4500	
Table/Slide Z-axis			
Travel	mm	1.150	
Rapid traverse speed	m/min	up to 20	
Resolution	mm	0.00001	
Wheelslide X-axis			
Travel	mm	365	
Rapid traverse speed	m/min	up to 10	
Resolution	mm	0.00001	
Swivel devices			
Swiveling range	degree	240	
automatic indexing of resolution	degree	1	
Wheelhead			
Water-cooled drive motor	KW	7.5	
Performance peripheral speed	m/s	up to 50	
Grinding wheel dimensions	mm	up to Ø500x80	
Internal grinding device			
Bore for spindles up to	mm	150	
Power, HF spindles	KW	up to 7.5	
Rotation speed	rpm	up to 60.000	
Workhead			
Rotation spindle speed	rpm	1 - 1,000	
Interface		ISO 702-1, Size 5/MT5	
Roundness accuracy in chucked work	μm	0.4 (optional 0.2)	
Tailstock			
Internal taper		MT4	
Retraction of sleeve	mm	49	
Micro-adjustment	μm	± 30	

All specifications and designs are subject to alterations without notice

SETUP PLAN





EUROPE & ASIA

AMERICA

Kellenberger Switzerland AG Thannäckerstrasse 22 9403 Goldach Tel. +41 71 242 91 11 info@kellenberger.net Kellenberger Systems 1755 Brittania Drive, Unit A Elgin, Illinois 60124 Tel. +800 8438801 info@kellenberger.com

CHINA

Kellenberger 1388 East Kang Qiao Road Pudong, Shanghai 201319 Tel. +86 21 38108686 info@kellenberger.net

All prices and details are subject to change without notice. 1/2025



kellenberger.com